27.2 cu. ft. Side-by-Side Refrigerator

- 27.2 cu. ft. Capacity
- Smooth Touch Dispenser
- Linear Cooling[™]
- Door Cooling+
- SpacePlus® Ice System
- Interior LED Lighting
- Flat Panel Door Design with Pocket Handles
- SmartDiagnosis[™]





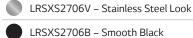
CONVENIENCE



| COLOR AVAILABILITY | | |
|--------------------|--|--|

™ Stainless Steel

| COL | OK AVAILABILIT I |
|-----|-------------------------|
| | LRSXS2706S - PrintProof |



Compressor Type

Dual Evaporators

Multi-Air Flow[™] System

Temperature Sensors

Linear Cooling™

Door Cooling+

LRSXS2706W – Smooth White

| CAPACITY | |
|--------------------------|-------|
| Refrigerator (cu. ft.) | 17.52 |
| Freezer (cu. ft.) | 9.64 |
| Total Capacity (cu. ft.) | 27.2 |

| ENERGY | |
|-------------------------------|-----|
| Energy Consumption (kWh/Year) | 726 |
| ENERGY STAR® Qualified | No |

| WATER & ICE SYSTEM | |
|---------------------------------|---|
| Ice & Water Dispenser | Yes |
| Dispenser Type | Smooth Touch Integrated Ice & Water Dispenser |
| Dual Ice Maker | No |
| Ice System | SpacePlus® |
| Daily Ice Production | 2.3 lbs. |
| IcePlus [™] Production | 3.0 lbs. |
| Ice Storage Capacity | 3.5 lbs. |
| Dispenser Light | No |
| Water Filter | LT1000P |
| COOLING | |

No

Yes

Yes

Yes

4

Inverter Compressor

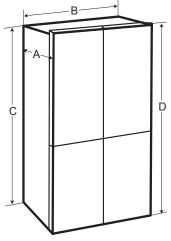
| CONVENIENCE | |
|--|----------------------|
| Display Type | Membrane / White LED |
| Temperature Controls | Electronic / Digital |
| Door Alarm | Yes |
| Child Lock | Yes |
| Auto Closing Door Hinge | Yes |
| ADA Compliant | Yes |
| Sabbath Mode | Yes |
| LoDecibel [™] Quiet Operation | Yes |
| REFRIGERATOR | |
| No. of Shelves | 4 |
| Shelf Construction | Tempered Glass |
| Crisper Bins | 2 |
| CoolGuard™ | No |
| Refrigerator Light | Ceiling LED |
| REFRIGERATOR DOOR | |
| Edge-to-Edge InstaView [™] | No |
| InstaView [™] Door-in-Door [®] | No |
| Door-In-Door® | No |
| No. of Door Bins | 4 |
| Door Bin Construction | 1 Piece (Clear) |
| FREEZER | |
| Freezer Drawers | 1 |
| No. of Shelves | 5 Glass |
| No. of Door Bins | 2 |
| Freezer Light | Ceiling LED |
| Freezer Handle | Pocket Handle |
| | |

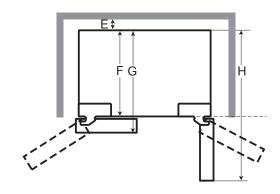
| SMART FEATURES | 1 |
|--|---|
| Wi-Fi Enabled | No |
| ThinQ [®] | No |
| SmartDiagnosis [™] | Yes |
| MATERIALS AND FINISHES | |
| Hidden Hinges | Yes |
| Surface | Smooth, Flat |
| Fingerprint & Smudge Resistant Exterior | Yes (LRSXS2706S & LRSXS2706V) |
| Handles | Pocket Handles |
| ACCESSORIES | |
| Replacement Water Filter | LT1000P |
| TECHNICAL SPECS | |
| Required Power Supply | 115 V, 60 Hz, 15 Amp |
| Plug Type | 3-Prong |
| Power Cord Location | Тор |
| Min. / Max. Water Pressure | 20 - 120 psi |
| DIMENSIONS / CLEARANCES / W | /EIGHTS |
| Depth with Handles | 33 1/ 2 " |
| Depth without Handles | 33 1/ <u>2</u> " |
| Depth without Door | 28 7 / 8 " |
| Depth (Total with Door Open) | 51" |
| Height to Top of Case | 68 7 / 8 " |
| Height to Top of Door Hinge | 70 1 / 2 " |
| Width | 35 7 / 8 " |
| Width (Door Open 90° with Handle) | 38 7 / 8 " |
| Width (Door Open 90° without Handle) | 38 7 / 8 " |
| Door Edge Clearance with Handle | 3/8" |
| Door Edge Clearance without Handle | 3/8" |
| Installation Clearance | Sides 1/8", Top 1", Back 2" |
| Approx. Weight (Product / Carton) | 265.7 lbs. / 273.6 lbs. |
| Carton Dimensions (WxHxD) | 37 9/ ₁₆ " x 74 5/ ₈ " x 34 7/ ₈ " |
| LIMITED WARRANTY | |
| Parts & Labor | 1 Year |
| Sealed System (Parts & Labor) | 5 Years |
| Compressor (Parts & Labor) | 5 Years |
| Linear/Inverter Compressor (Parts Only) | 10 Years |



*System tested and certified by NSF® International against NSF/ANSI Standard 42, Standard 53 and Standard 401.

DIMENSIONS / CLEARANCES





| DIMENSIONS / CLEARANCES | | |
|-------------------------|----------------------------------|---------------------------------------|
| Α | Depth | 33 1/2" (850 mm) |
| В | Width | 35 7 / 8 " (912 mm) |
| С | Height to Top of Case | 68 7 / 8 " (1750 mm) |
| D | Height to Top of Hinge | 70 1 / 2 " (1790 mm) |
| Е | Back Clearance | 2" (50 mm) |
| F | Depth without Door | 28 7 / ₈ " (735 mm) |
| G | Depth (Total with Door) | 33 1/2" (850 mm) |
| Н | Depth (Total with Door Open 90°) | 51" (1295 mm) |

INSTALLATION NOTES

- The installation location chosen for the refrigerator should allow space behind the unit for connections and airflow and space in front to open the doors and drawers.
- Too small of a distance from adjacent items may result in lowered freezing capability and increased electricity consumption charges. Allow at least 2 inches (50.8 mm) between the back of the refrigerator and the wall.

